AMPX ESC 150A (5-14S) Drone Electronic Speed Controler ESC)

Basic Information

Place of Origin: Brand Name:

• Model Number:

• Price:

- Guangdong, China GS
- AMPX ESC 150A (5-14S

Negotiable



Product Specification

Model:AMPX 150A ESCPWM Input Signal Voltage:3.3V/5V (compatible)Power Wire / Wire Length:10AWG/800mmSupported Lithium Cell Count:5~14SDimensions (L*W*H):98.0*50.0*27.9mmOperating Environment Temperature:(-20~65°C)Current Limit:150AHighlight:H16 Model Drone Remote Control, Drone Remote Control With Screen, H16 Model rc drone control		
 Power Wire / Wire Length: 10AWG/800mm Supported Lithium Cell Count: 5~14S Dimensions (L*W*H): 98.0*50.0*27.9mm Operating Environment Temperature: (-20~65°C) Current Limit: 150A Highlight: H16 Model Drone Remote Control, Drone Remote Control With Screen, 	 Model: 	AMPX 150A ESC
 Supported Lithium Cell Count: Dimensions (L*W*H): 98.0*50.0*27.9mm Operating Environment Temperature: Current Limit: Highlight: H16 Model Drone Remote Control, Drone Remote Control With Screen, 	 PWM Input Signal Volt 	age: 3.3V/5V (compatible)
Count: 98.0*50.0*27.9mm • Dimensions (L*W*H): 98.0*50.0*27.9mm • Operating Environment Temperature: (-20~65°C) • Current Limit: 150A • Highlight: H16 Model Drone Remote Control, Drone Remote Control With Screen,	• Power Wire / Wire Len	gth: 10AWG/800mm
 Operating Environment Temperature: Current Limit: Highlight: H16 Model Drone Remote Control, Drone Remote Control With Screen, 		l 5~14S
Temperature: 150A • Current Limit: 150A • Highlight: H16 Model Drone Remote Control, Drone Remote Control With Screen,	• Dimensions (L*W*H):	98.0*50.0*27.9mm
Highlight: H16 Model Drone Remote Control, Drone Remote Control With Screen,		t (-20~65°C)
Drone Remote Control With Screen,	Current Limit:	150A
	 Highlight: 	Drone Remote Control With Screen,



More Images



AMPX ESC 150A (5-14S) Drone Electronic Speed Controler(ESC))

Quick response. it will take only 0.25 seconds from starting motor to full speed running.

Good compatibility and stability with special control algorithm for disc motors

Synchronous freewheeling technology can bring beter thrttle linearity, riving efficiency and automatic energy recovery when lowering motor speed

With CAN communication interface, can be realtime communication with fight control. (Note: This function should be matched with fight control)

Protection Function

Short Circuit Protection

When the Esc checks to trigger the short-circuit protection, the Esc shuts down the output. 100ms later the Esc automatically restores to restart. Stall Protection

If the Esc detects a motor stal, trigering stal protection, the throtle must be returned to zero and then advanced again to restore normal operation. Voltage Protection

Upon power-up, if the Esc detects battery voltage below 16V or above 64v, it wil emit an alarm sound and not start the motor, This protection is disablec during flight.

Temperature Protection

During fight, if the temperature of the Esc is higher than 125'c, it wil generate a fault signal and start reducing the output power to 50% of themaximum value. if the temperature continues to rise to 140'c, the Esc will turn of the output, and the normal output will not be restored untilthe throttle setting is reset to zero, When the temperature drops to 80'c, the maximum output power of the esc starts to rise.

Throttle Loss Protection

If the Esc detects a loss of throtle signal for more than 2 seconds, it wil cut power, Power will be restored to the previous level once the signal is regained Startup Protection

If the motor is not started within 10 seconds after increasing the throttle, the Esc wilshut down the output. Normal operaion can be restored by returning the throttle to zero and then advancing it again.

Throttle calibratior setting

Connect the motor first, push the throttle to the maximum, then power up. After hearing two "bi bi" sounds, pull the throttle to the minimumWhan wnu hear a "n^ Mi cn" cnund it indiratec that the thrnttle range cotting ic curreccful



CONTINUOUS 150A CURRENT 150A PROTECTION IP67 SUPPORTED LITHIUM 5~14S

Quick response, it will take only 0.25 seconds from starting motor to full speed running,

Good compatibility and stability with special control algorithm for disc r

Synchronous freewheeling technology can bring better throttle linearity, driving efficiency and automatic energy recovery when lowering motor speed.

With CAN communication interface, can be real-time communication with flight control. (Note: This function should be matched with flight control)

Short Circuit Protection

When the ESC checks to trigger the short-circuit protection, the ESC shuts down the output. 100ms later the ESC automatically restores to restart.

Stall Protection If the ESC detects a motor stall, triggering stall protection, the throttle must be returned to zero and then advanced again to restore normal operation.

Voltage Protection Upon power-up, if the ESC detects battery voltage below 16V or above 64V, it will emit an alarm sound and not start the motor. This protection is disabled during flight.

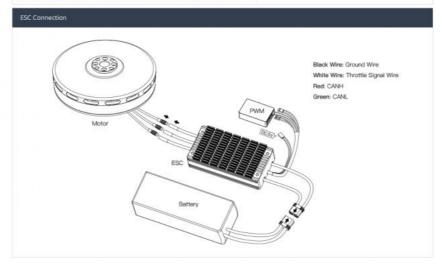
Temperature Protection
During flight. If the temperature of the ESC is higher than 125°C, it will generate a fault signal and start reducing the output power to 50% of the
maximum value. If the temperature continues to rise to 140°C, the ESC will turn off the output, and the normal output will not be restored until
the throttle setting is reset to zero. When the temperature drops to 80°C, the maximum output power of the esc starts to rise.

Throttle Loss Protection If the ESC detects a loss of throttle signal for more than 2 seconds, it will cut power. Power will be restored to the previous level once the signal is regained.

Startup Protection If the motor is not started within 10 seconds after increasing the throttle, the ESC will shut down the output. Normal operation can be res by returning the throttle to zero and then advancing it again.


Throttle Calibratior Setting


Connect the motor first, push the throttle to the maximum, then power up. After hearing two 'bi bi' sounds, pull the throttle to the minimum. When you hear a 'DO Mi SO' sound, it indicates that the throttle range setting is successful.



Model	AMPX 150A ESC	Supported Lithium Cell Count	5~14S
BEC	5V/200MA output	Throttle Pulse Width	Default 1050us-1940us, supports throttle calibration
PWM Input Signal Voltage	3.3V/5V (compatible)	Dimensions (L*W*H)	98.0*50.0*27.9mm
Online Update	Supported	Protection Level	IP67
Throttle Loss Protection	Supported	Phase Short Circuit Protection	Supported
Error Signal Output	Not Supported	CAN communication	Supported
Voltage Protection	Supported	Weight (excluding wires)	Approximately 200g
Motor stall protection	Supported	Operating Environment Temperature	(-20~65°C)
RPM Signal Output	Not Supported	Continuous Current	150A (Requires good heat dissipation conditions)
Temperature Detection	Not Supported	Current Limit	150A
Power Wire / Wire Length	10AWG / 800mm	Motor Wire / Wire Length	12AWG / 150 mm Signal Wire Length 1000 mm







Trouble Shooting					
Problem	Alarm	Cause	Solution		
Motor can't start after powering on.	Quick noise of beep beep beep	Throttle is not made zero.	Adjust throttle stroke to bottom		
Motor can't start after powering on.	Beep, beep, beep every 1 second.	Receiver has not throttle output signal.	Check sender and receiver co-work condition, check throttle control lines		
Voltage is less than 16V.	Beep beep, beep beep every 1 second.	Battery voltage is too low.	Change full power battery.		
Voltage is more than 64V.	Beep beep, beep beep every 1 second.	Battery voltage is too high	Change proper full power battery.		
Temperature is higher than 125 centigrade degree.	Beep beep beep, beep beep beep every 1 second.	ESC temperature is too high.	Please cool down the ESC in a ventilated place		
The power-on current or short-circuit protection is abnormal	Beep beep beep beep.beep beep beep beepevery 1 second.	Overload	Replace the propeller with appropriate one		

Thank you for choosing this product. Please carefully read this manual before using this product. Using this product will indicate you're agreed with the all items in this manual. Please strictly follow these items during usage. We'll not commit any responsibility including but not limited to indirect loss or joint responsibility caused by improper usage, private modification and other faults. The maximum compensation will be not more than the cost of product itself.

Please follow local laws and regulations to legally use this product in flight, and be sure to stay away from people, high-tension lines, and Prease tollow local laws and regulations to legally use this product in hight, and be sure to stay away from people, high-tension lines, and public places. This product has strong power and high speed propeller operation with certain safety risks. Users must older than 18 years old and have relevant professional knowledge. Do not get close to the motor or propeller that rotates at high speed to avoid being cut. Before flight, please carefully check that all parts are in good condition, propeller and motor are installed correctly, and screws are not loose

Our Services

1. We provide 1 Year Warranty. Buy with confidence.

2. If you are not satisfied when you receive your item, please return it within 14 days for a replacement or money back. Please contact me before you return it.

3. If item is defective in 3 months, We will send you a replacement without extra charger, or offer refund after we receive the defective item.

4. If item is defective after 3 months, you can still send it back to us. We will send you a new one after receiving the defective item. But you have to pay the extra shipping fee.



FAQ

Q1: Do you support OEM/ODM?

A1: Yes. We can print your logo on the product.

Q2: About samples.

 A2: Under normal circumstances, samples will be ready within 7 days, and 10-20 days for OEM/ODM orders. Sample fee and shipping will be charged. Q3: What is the delivery time?
 A3: For regular orders, we can ship within 15 days, for OEM/ODM, we can ship within 25-45 days (depending on the quantity). In the event of delays, we will notify you in advance of the status and resolution. Q4: What is the minimum order quantity? A4: There is no MOQ for wholesale (1 piece accepted), including OEM/ODM.

4. There is no wood for wholesale (1 piece accepted), including OEW/O Q5: What are your payment terms?

A5: L/C.TT100%.

Q6: Can you reduce the shipping cost?

A6: When calculating the shipping cost for you, we always choose the cheapest and safest express. Although we have partnerships with shipping companies, we can't keep costs down because it's not us who get paid. If you think it's expensive for you. You can always make your own choice.

Q7: Return policy.

A7: If you want to replace the received item, you must contact us within 7 days after receiving the item. Returned items should be in their original condition and you should pay for additional shipping.

Guangzhou Gesai Intelligent Electronic Technology Co., Ltd.

Kellyyangjing2021@outlook.com @ uav-vtoldrone.com

0

Fuli Yingtong Building, the Pearl River New Town, Tianhe District, Guangzhou, Guangdong, China